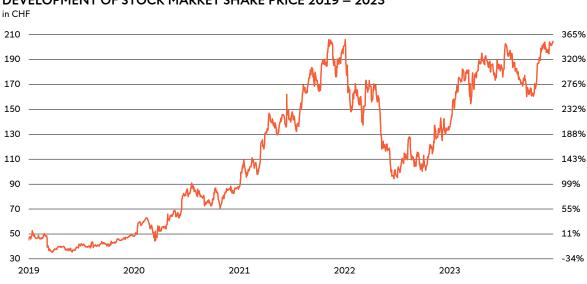
Swissquote share

Stock market trading

The registered shares, each with a nominal value of CHF 0.20, are listed on the SIX Swiss Exchange under securities number 1067586 and ISIN CH0010675863. Their ticker symbols are: SQN (Swissquote); SQZ.S (Reuters); SQNSW (Bloomberg); SQN (Telekurs).



DEVELOPMENT OF STOCK MARKET SHARE PRICE 2019 – 2023 in CHF



Jul

Aug

Sep

Oct

Nov

Dec

DEVELOPMENT OF STOCK MARKET SHARE PRICE JANUARY TO DECEMBER 2023

Jan

Feb

Mar

Apr

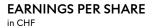
May

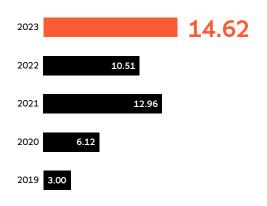
Jun

Swissquote share

	2023	2022	2021	2020	2019
CLOSING SHARE PRICE IN CHF					
High	204.60	206.00	206.00	90.80	53.50
Low	135.90	94.40	88.70	44.28	34.25
31 December	204.60	133.50	200.50	85.90	48.52
MARKET CAPITALISATION IN CHF MILLION					
High	3,136.1	3,157.6	3,157.6	1,391.8	820.1
Low	2,083.1	1,447.0	1,359.6	678.7	525.0
31 December	3,136.1	2,046.3	3,073.3	1,316.7	743.7
KEY FIGURES PER SHARE IN CHF					
Operating income per share	35.67	27.26	31.65	22.96	15.63
Earnings per share	14.62	10.51	12.96	6.12	3.00
Equity per share	58.62	48.35	40.15	28.72	24.45
Payout per share	4.30 ¹	2.20	2.20	1.50	1.00

¹ Proposal of the Board of Directors.





PAYOUT PER SHARE

in CHF

